Novtel®

Novtel

Settings
 Switch Datasets

Device Not Activated

The Invoicing App

www.novtel.co.za

INDEX

1

4

5

Click on a number to skip to the required page

Introduction

2 The Default Settings

3 Customers

Suppliers

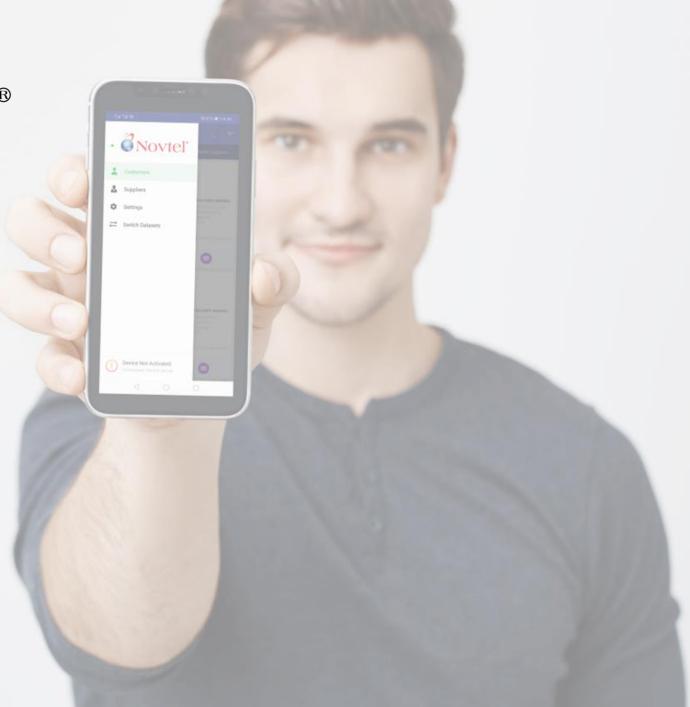
Sage Evolution Selling Prices





1

Introduction





The Demo User

The Novtel Invoicing app is available to any member of the public, interested in the app's features.

The Demo user can simply download the app from the Google Play store and test all features on the demo Pastel dataset

Free of charge!

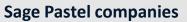


The Registered User

The Novtel Invoicing app integrates to existing Sage Pastel and Sage Evolution databases, allowing the user to perform key tasks on the go.

The Novtel Invoicing app supports any number of:



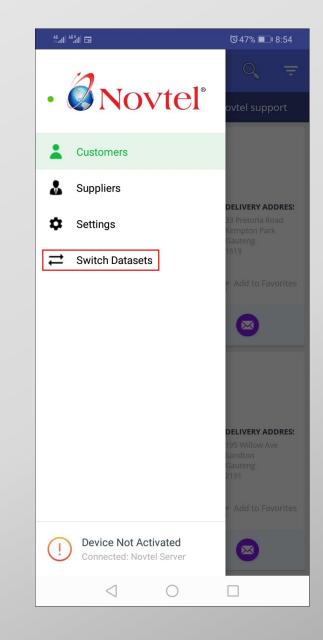




Or Sage Evolution branches

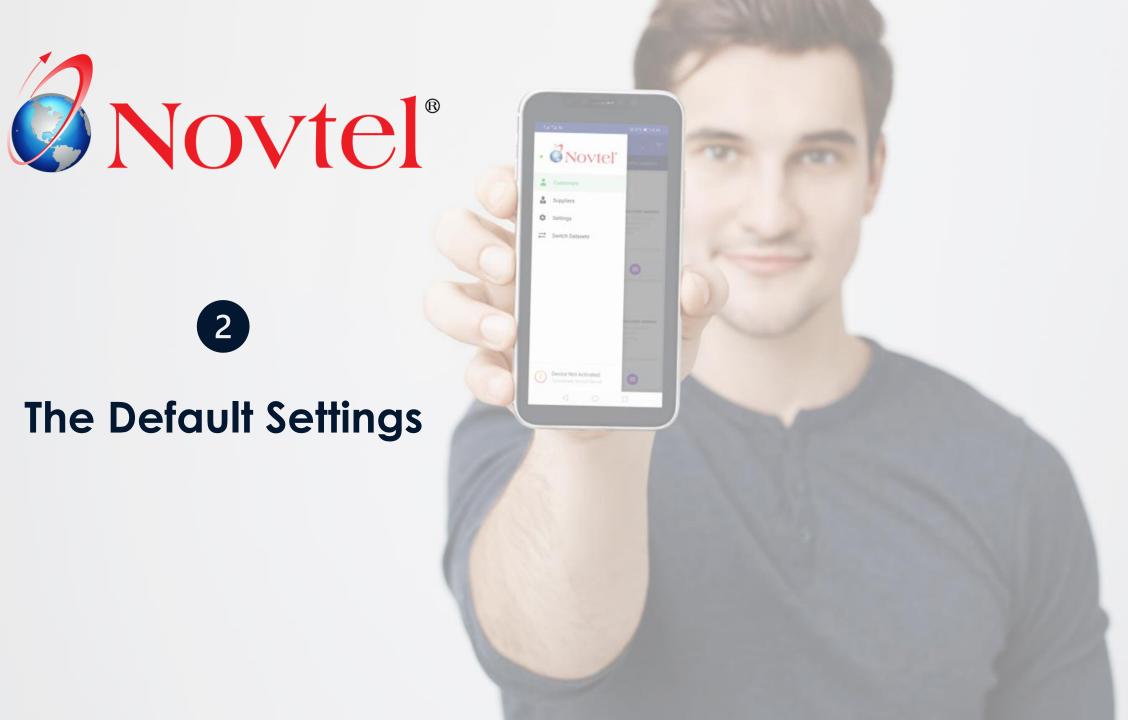
Each company or branch can be set up as separate datasets, allowing the user to switch seamlessly between different databases and perform work in any database

PROVIDED that the device is activated and set up by Novtel Support



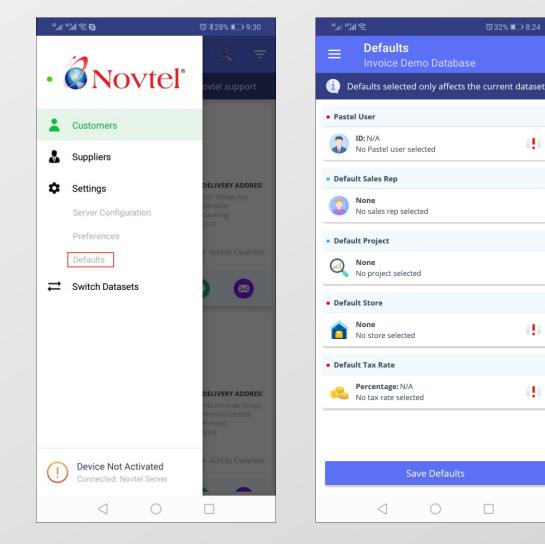
2

The Default Settings





The Default Settings



The default settings are to be set PER DATASET. The defaults set, ONLY affects the current dataset.

The mandatory fields (marked with a red dot and exclamation mark) MUST be selected to process documents:

> Pastel User

(())

(())

- Default Store/Warehouse
- **Default Tax Rate** \geq

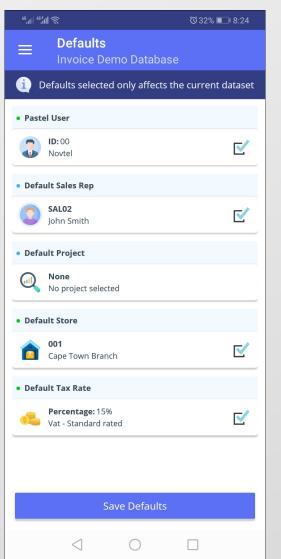
The optional fields are marked with a blue dot.

Default Sales Rep

Default Project

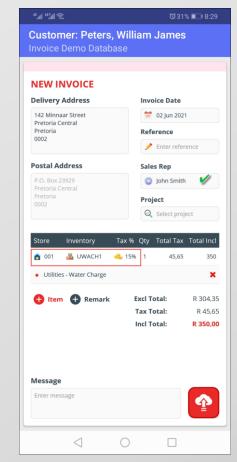


Setting and Saving the Defaults



After selecting an option in the 'Mandatory' field, the dot turns green, and the exclamation mark is replaced by a checkmark.

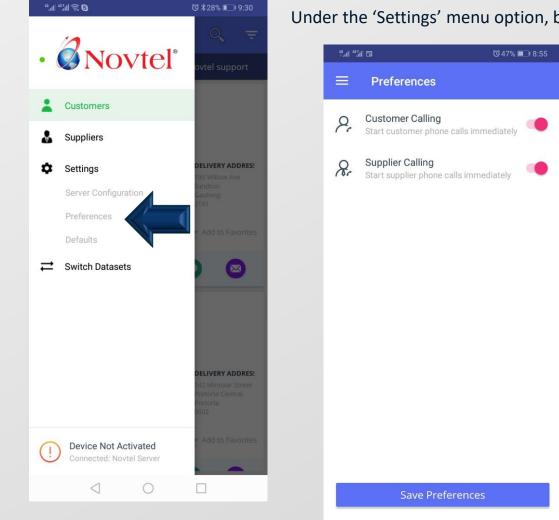
When done, all defaults are to be saved.



The set defaults will now automatically be linked to the documents to be processed but can be changed on the document form - if necessary.



Customer and Supplier Calling Preferences

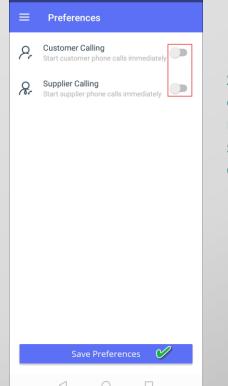


 $\langle |$

Under the 'Settings' menu option, both demo and client Users will be able to access the 'Preferences' option.

◎ \$58% ■ 1:22

By default, the options are activated to 'Start Customer or Supplier Phone Calls Immediately' when tapping the 'Call' button.



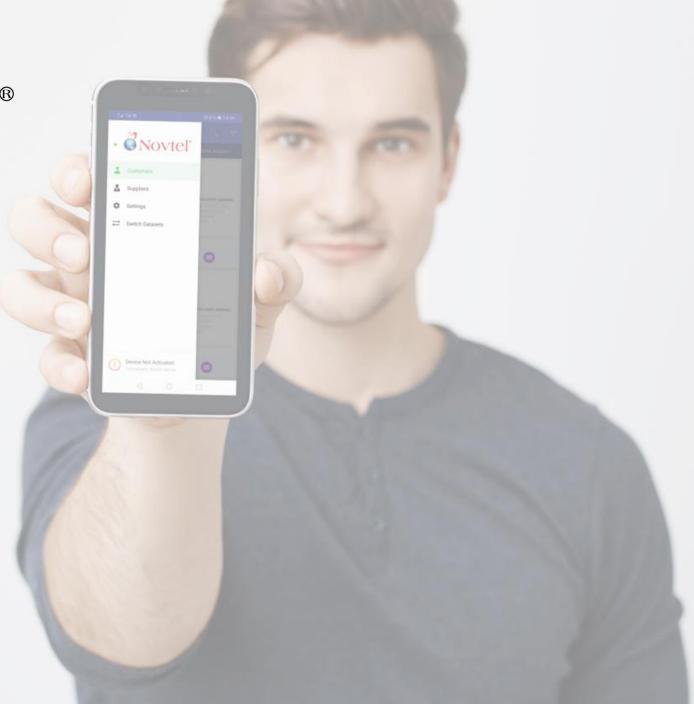
However:

Should you wish to deactivate the option and save the preference, the number will be opened in the dialler screen, and from there the 'call' button can be tapped.



3

Customers

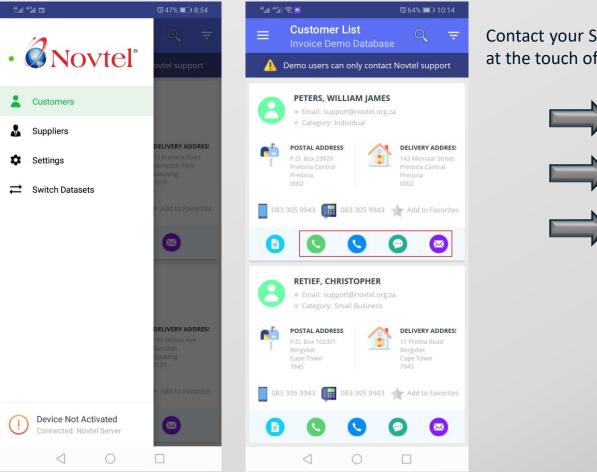


Page 10



Confecting your Customers

Your existing Sage Pastel or Sage Evolution customer list can be viewed, and customer information accessed on-the-go.



Contact your Sage Pastel or Sage Evolution Customers at the touch of a button:







Send a message via WhatsApp or SMS



Email them via your android Email app



Search for a Customer by means of the Customer Category

""ຟ"ຟີຈີ,⊠↑ 0 ©≱57% ■ 2:12
A Demo users can only contact Novtel support
PETERS, WILLIAM JAMES Email: support@novtel.org.za Category: Individual
Select a Category:
 All No category Individual Small Business Company Non-Profit Organization
CANCEL SELECT R
Bergvliet Bergvliet Cape Town Cape Town 7945 7945
083 305 9943 🗰 083 305 9943 🛧 Add to Favorites

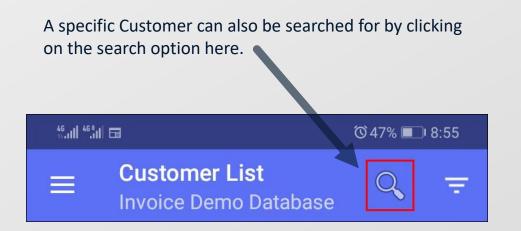
Customer Categories are set up in Sage Pastel and Sage Evolution and linked to the respective Customer Master Files.

> Customers linked to the same Category are listed by clicking on this option in the top right-hand side of the window; selecting the required category and clicking 'Select'.

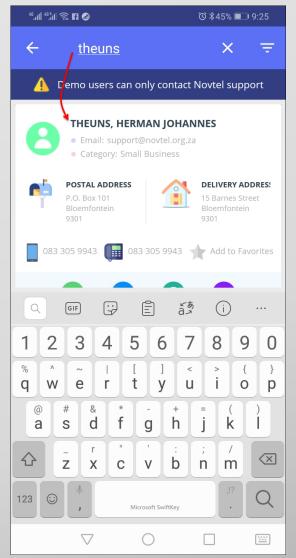




Searching for a Specific Customer

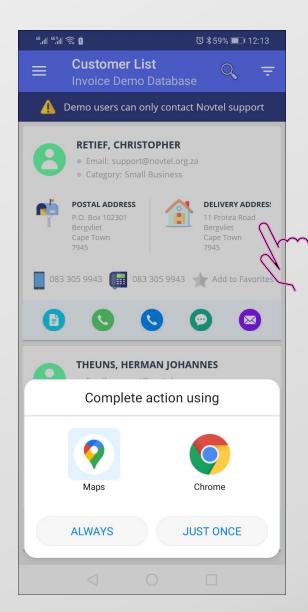


Simply type the Customer's description, or part thereof, and Novtel will match the criteria when found.





Google Maps Integration



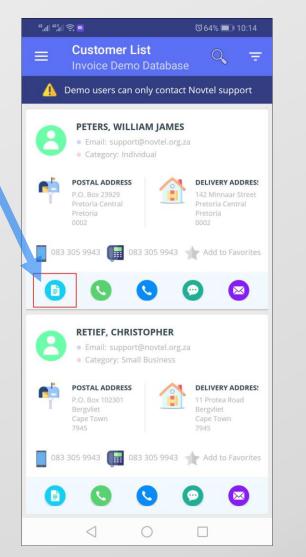
Easily view and navigate to your Sage Pastel or Sage Evolution customer and supplier addresses.

Tap a customer or supplier's postal or delivery address to set a pin in Google maps.

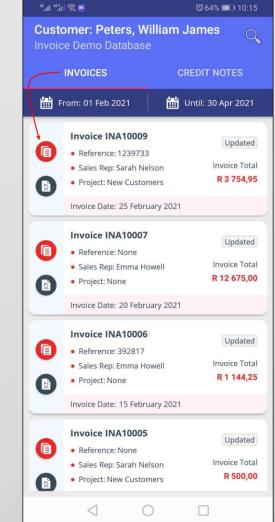


Customer Documents

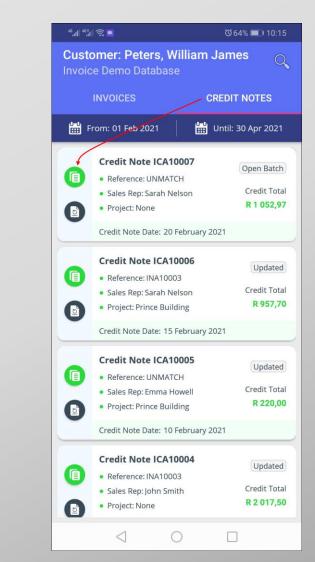
Existing Invoices and Credit Notes per Customer can be accessed by clicking on the 'Documents' icon.



By default, the 'Invoices' option is selected, and this document type is displayed in red.



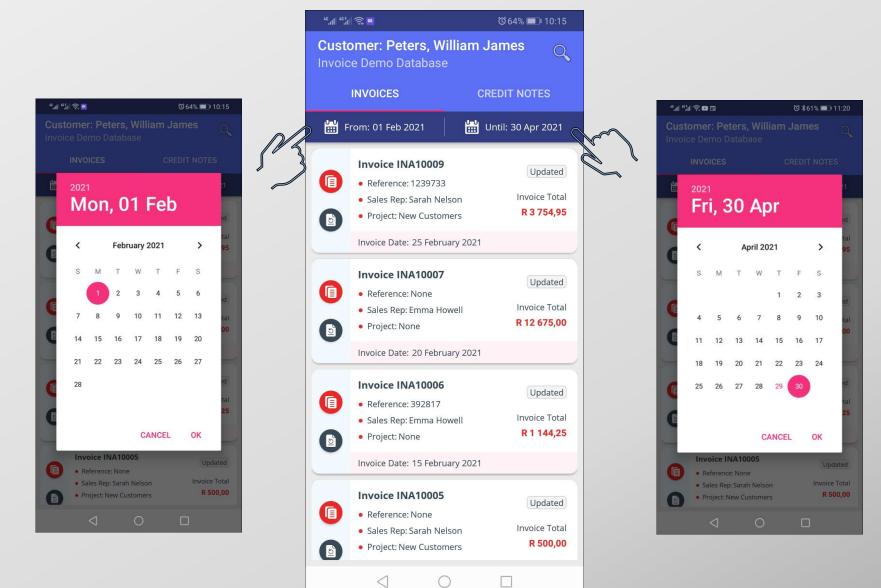
Credit Note Documents are displayed in green.



Page 15

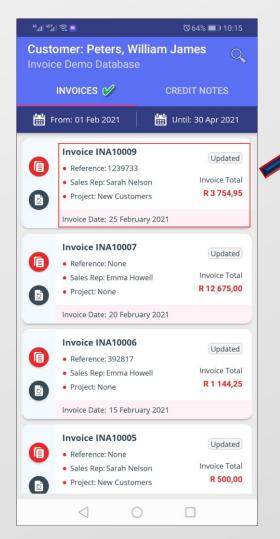


By tapping on the date options, the calendar will open, and the required date range to be viewed can be selected, respectively.





To view the details of a specific document, simply select the document option first, and tap anywhere in the required document's field – except for on the buttons itself.



"		ତ 64% 💷 10:17
Customer Invoice nvoice Demo Datab		
Customer Details Peters, William James Delivery Address 142 Minnaar Street		INVOICE # INA10009
Pretoria Central Pretoria 0002 Postal Address		1239733 Sarah Nelson
No Postal Address		New Customers
Type Description		Total Incl Total
	Excl Total: Tax Total: Incl Total:	
Message No Message Lines		
\triangleleft	0	

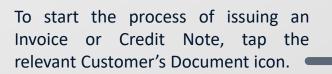
	INVOICES	CREDIT NOTES
4		Until: 30 Apr 2021
ינ		
	Credit Note ICA10007	Open Batch
	Reference: UNMATCH	Open battin
	Sales Rep: Sarah Nelson	Credit Total
	 Project: None 	R 1 052,97
	Credit Note Date: 20 Februa	ry 2021
	Credit Note ICA10006	Updated
	 Reference: INA10003 	Opdated
	 Sales Rep: Sarah Nelson 	Credit Tota
	 Project: Prince Building 	R 957,70
	Credit Note Date: 15 Februa	ry 2021
	Credit Note ICA10005	Updated
	 Reference: UNMATCH 	Opdated
	 Sales Rep: Emma Howell 	Credit Tota
	 Project: Prince Building 	R 220,00
	Credit Note Date: 10 Februa	ry 2021
	Credit Note ICA10004	Undated
	Reference: INA10003	Updated
	 Sales Rep: John Smith 	Credit Total
	 Project: None 	R 2 017,50

	er Details illiam James		CRE		NOTE #
142 Minn Pretoria (Pretoria 0002	Address	Re	ote Date: ference: ales Rep: Project:	20) Feb 202 UNMATCI ah Nelsoi Non
Туре	Description		Qty Tax	< Total	Incl Total
Item	Costs - Rates	& Taxes	3,0	0,00	452,97
Item	Cost - Guest I	House	2,0	0,00	600,00
		Exc	l Total:	R	1 052,9
		Та	x Total:		R 0,0
		Inc	l Total:	R	1 052,9
Messag	e				



Creating Customer Documents

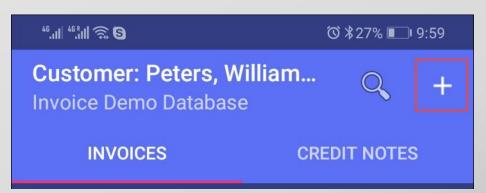
⁴⁶.11 ⁴⁶.11 🔶 📃





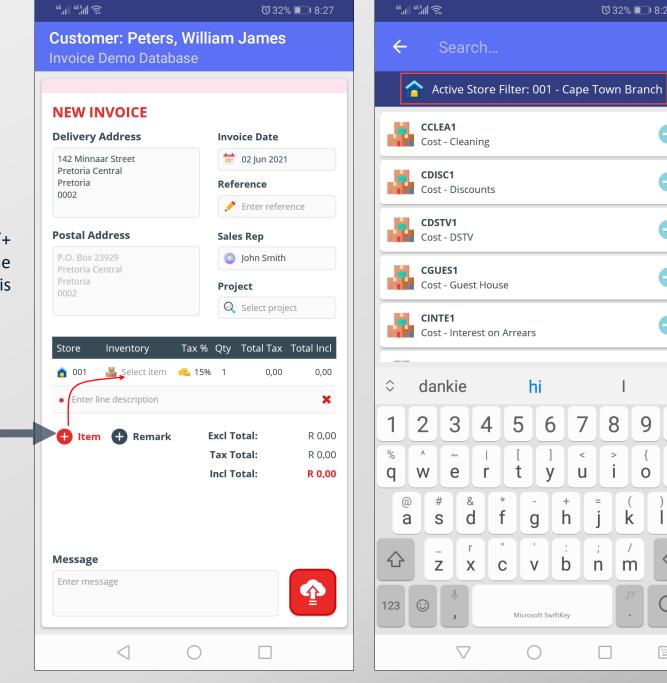
◎ 64% 💷 10:14

To create an Invoice, the option is selected and the + sign tapped. Alternatively, select the 'Credit Note' option and tap the + sign





To add line items, tap the '+ Item' option, after which the 'Select Item' option is tapped.



Items linked to the All selected Store, will now be displayed and the relevant Item can be searched for and selected.

ⓒ 32% ■ 8:28

0

}

р

 $\langle \times \rangle$

Q

8

>

i

k

m

=

j

;

n

9

{

0

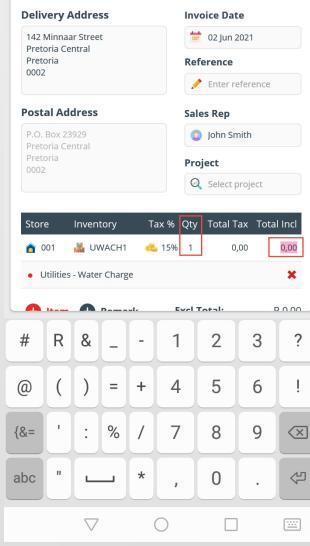


☺ 31% 💷 8:29

Customer: Peters, William James Invoice Demo Database

NEW INVOICE

46...II 46.8.II 🙃



Important!

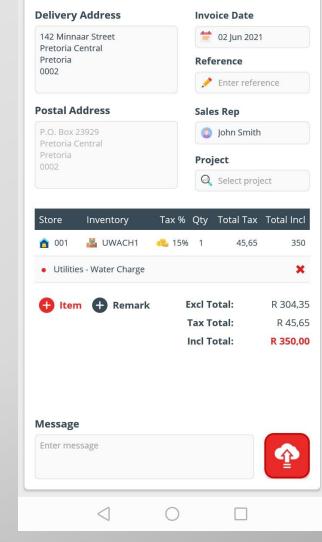
The quantity can never be less than 1 but can be changed to more than 1 if required.

Enter the Total amount for the selected document line.

Novtel automatically calculates the Tax amount according to the default tax percentage set. Customer: Peters, William James Invoice Demo Database

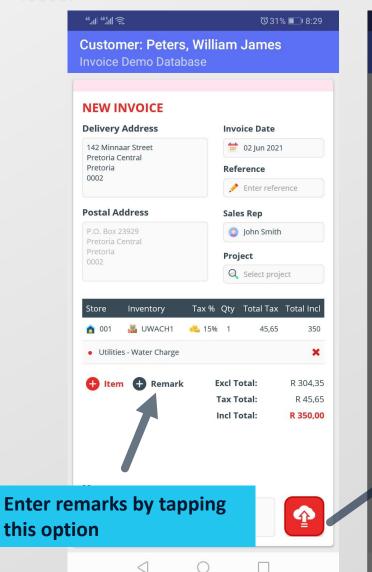
NEW INVOICE

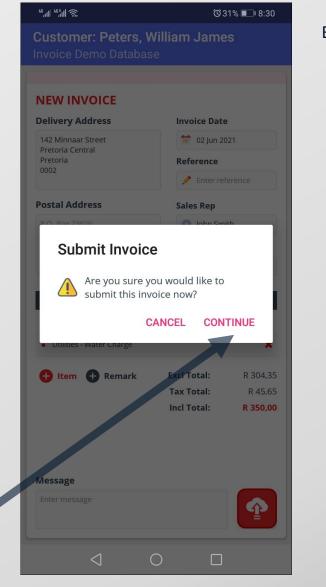
46.11 46.811 🙃



ⓒ 31% ■ 8:29







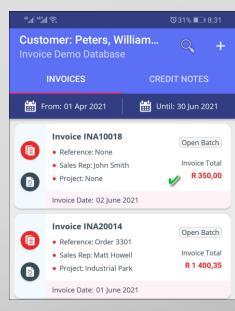
By tapping the 'Submit' button, Novtel will wish to confirm the action.



Tapping 'Cancel', changes can still be made to the document.



Tapping 'Continue', the document will immediately be available in Sage Pastel / Evolution



The document will also be captured to the app and can be viewed directly from this screen.



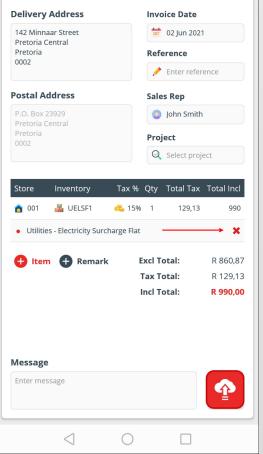
Removing Line liems

ⓒ ≵20% □ 12:19

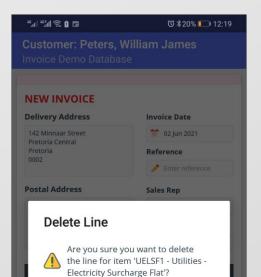
Customer: Peters, William James Invoice Demo Database

NEW INVOICE

46,111 46,111 🕱 🗓 🖽



While in the process of creating a document, line items can be removed by clicking on the red 'x' for the Item to be removed.



🔒 Item 🔒 Remark

Message

CANCEL CONTINUE

R 860,87 R 129,13

R 990,00

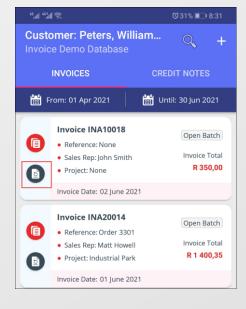
Excl Total:

Tax Total: Incl Total: In doing so, Novtel will wish to confirm the action, and will indicate which item is to be removed.



Crediting an entire Document

(031% 0 831



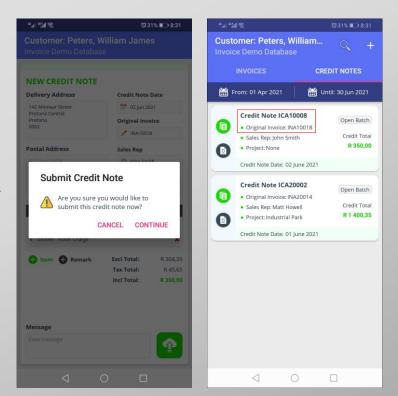
NEW CREDIT NOTE			
Delivery Address	Credit Note	Date	
142 Minnaar Street Pretoria Central	🗯 02 Jun 20	21	
Pretoria	Original Invo	bice	
0002	🥜 INA1001	3	
Postal Address	Sales Rep		
P.O. Box 23929 Pretoria Central	John Smi	th	
Pretoria 0002	Project		
	Q Select pr	oject	
🏫 001 🛛 👗 UWACH1 🛁	15% 1 45,6	5 350,00	
Utilities - Water Charge		×	
Utilities - Water Charge Item	Excl Total:	× R 304,35	
	Tax Total:	R 304,35 R 45,65	
		R 304,35	
	Tax Total:	R 304,35 R 45,65	

An entire Invoice can be reversed, and a credit note issued in a few easy steps:

By tapping the 'Reverse Document' icon for a specific document, the 'Credit Note' screen is opened, and all items linked to the invoice, will automatically be captured.

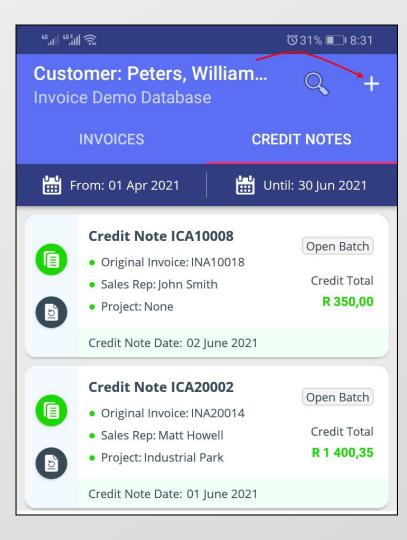
Tapping the 'Submit' button, Novtel will wish to confirm the action.

Tapping 'Continue', the Credit Note is issued and will immediately be available in Sage Pastel / Evolution.





Crediting Specific Items



By tapping the '+ Sign' in the right-hand side of the screen, Items and Remarks can be added in the same way than when an invoice is created.



Open Batch VS Updated Documents

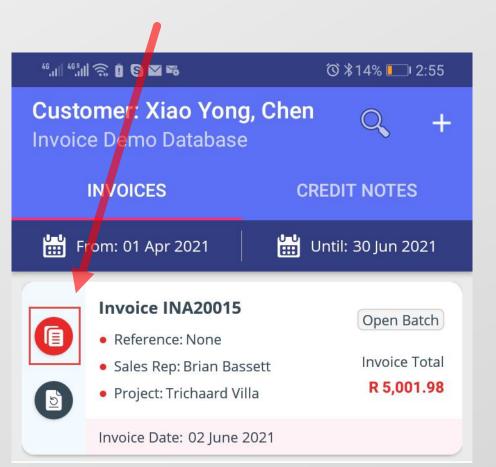


Directly from the app, the User will be able to see if documents are still tied to an 'Open Batch' – pending an update in the financial system, or whether the batch was updated already.



Document Templates

A specific document can be used as a template by clicking on this icon in the relevant Document Type screen.



NEW INVOICE Delivery Address Invoice Date 📅 02 Jun 2021 195 Willow Ave Sandton Gauteng Reference 2191 Enter reference **Postal Address** Sales Rep Brian Bassett Project 🔍 Trichaard Villa Tax % Qty Total Tax Total Incl Inventory Store 📕 CINTE1 绳 14% 5 184.33 1,500.99 × • Cost - Interest on Arrears × Test Remark 003 🛃 CREPA1 ы 15% 2 456.65 3,500.99 Cost - Repair & Maintenance × 🖶 ltem 🖪 Remark Excl Total: R 4,361.00 Tax Total: R 640.98 Incl Total: R 5,001.98 Message Enter message $\langle |$ \bigcirc

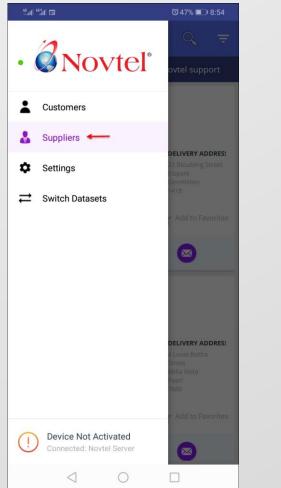
All details linked to the copied document will be entered here, but with the current date, and is indicated as a new document.

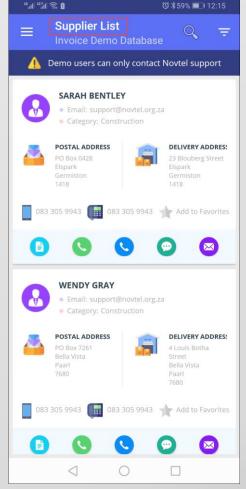
Changes can be made to the template and when done, it can be submitted.

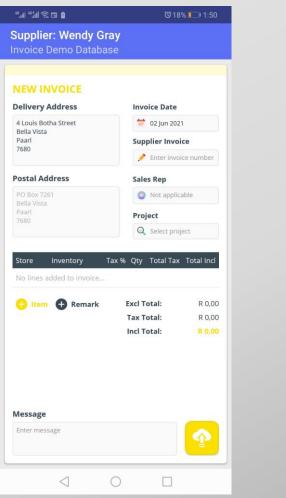


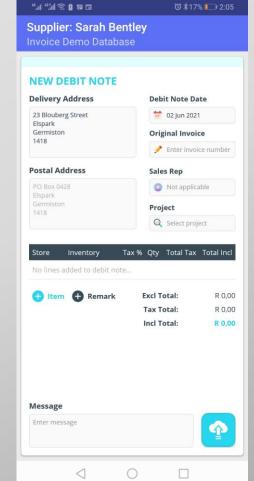


The exact same principles - as described for Customers - are also applied to your Suppliers.











However: Please note the following regarding Supplier Documents:

Integrated with <u>Sage Pastel</u>, the 'Supplier Invoice' field is a required field and cannot be left blank.

Attempting to update the Supplier Invoice, this message will be displayed.

For integration with <u>Sage Evolution</u>, the population of this field is not mandatory.

⁴⁶ .ıll ⁴⁸ .ıll 奈 ⊟ Ō	ତ 18% 💷 1:50
Supplier: Wendy Gray	
Invoice Demo Database	
[
NEW INVOICE	
Delivery Address	Invoice Date
4 Louis Botha Street Bella Vista	😾 02 Jun 2021
Paarl 7680	Supplier Invoice
7060	💉 Enter invoice number
Postal Address	Sales Rep
Required Field	
	to Pastel and cannot
🚱 Item 🕂 Remark	Excl Total: R 608,70 Tax Total: R 91,30 Incl Total: R 700,00
Message Enter message	

Also Note:


Sales Reps are not applicable to Supplier Documents, and this field is deactivated.

⁴⁶ .ıll ^{46°,} ıll 🙃 🖬 Ö	[™] 18% 💴 1:50
Supplier: Wendy Gray Invoice Demo Database	
NEW INVOICE Delivery Address	Invoice Date
4 Louis Botha Street Bella Vista Paarl 7680	1 02 Jun 2021 Supplier Invoice Image: Constraint of the second
Po Box 7261	Sales Rep
Bella Vista Paarl 7680	Project



Sage Evolution Selling Prices

5





Various labels for **Evolution** datasets have been changed to more closely represent terminology used in Sage Evolution.

Inventory stock quantity indicators shows the quantity on hand, on sales order and on purchase order for each inventory item and is visible while creating orders, credit notes and debit notes.

Please note that the functionality described in this chapter, is only available for datasets integrated with Sage Evolution!



Sage Evolution Selling Prices

Pricelists can be set up and unique prices can be linked to an Inventory Item – based on the pricelists set up.

Only one selling price per pricelist option can be captured.

Edit Inventory Item "TST001"	Edit Customer "PET001"
Item Information Pricing Defaults Warehouse Incident History Images	Annuity Billing People Contracts Contact Management Incident History Inventory Items
Costs & Selling Prices	Customer Tax Contact Details Bank & Other Credit Control Linked Accounts
Manual Unit Cost O Weighted Average Last GRV Cost R50.00 Minimum GP % Image: Cost Average Cost R3.15 Latest Cost R13.04 Lowest Cost R0.00	Customer Customer Customer Peters, William James Title Vame Initials Initials Insurance Company Description Group Select a Customer Group Ageing Period MNTH-INV (Monthly Date of I v)
Price List Name △ Markup Cost Method Markup % Currency Excl Price Ind Price % Pensioner Prices □ Average R434.78 R500.00 Staff Prices □ Average R173.91 R200.00 Standard Prices □ Average R869.57 R1000.00	Group Select a custome Group Imministry (inducing Date of 1 Area Select a Area Imministry Rep Select a Representative Imministry Account Type Check Terms Imministry Account Type Interest Rate % Imministry Balance Brought Forward Settlement Terms Select a Settlement Term Code Foreign Accounts Settlement Disc % Automatic Disc % Imministry Row Price List Name Price List Staff Prices (Applicable to staff members and shareholders) V
OK Cancel	OK Cancel

A default pricelist option can also be linked per Customer.

When creating documents for your Customers, Novtel will automatically use the prices linked to their selected pricelist.



When Warehouses are in use, you will be able to specify whether the Item's price, or unique prices per Warehouse is to be used – by ticking or unticking the 'Use Item Defaults' option.

Edit Invento	ory Item "	TST001"							×
Item Inf	ormation	Pricing	Defaults	Wareho	use Incide	nt History	Images		
Add to Wa	rehouse(s))						All	None
Selected	Maste	er War	ehouse	Δ	Name		Known	As	
	6	СРТ			Cape Towr	n			
\checkmark	6	DBN			Durban				
	6	JHB		Johannesburg					
		Mstr			Master Wa	rehouse	Master	Warehous	e
	▶ ₩ ₩ formation		ng Defau	<			_	Defa	aults
Price Lis	st Name 🖉	Marku	p Cost M	1ethod	Markup %	Currency	Excl Pric	e Ind Pr	ice icoss
Pension	er Prices			Average					
Staff Pr				Average				.	
Standar	rd Prices			Average					
<							ОК		> Cancel

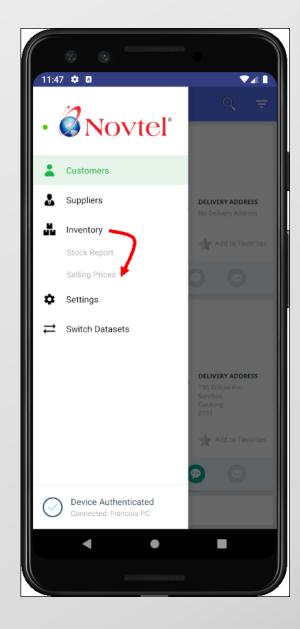
If the 'Use Item Defaults' option is ticked for a specific Warehouse, no prices can be entered at the bottom of the screen and the prices captured in the 'Pricing' tab, will automatically be used by Novtel.

If the 'Use Item Defaults' option is unticked for a specific Warehouse, custom Warehouse selling prices can be captured, and will be used by Novtel automatically.



Price Lists and the Noviel App

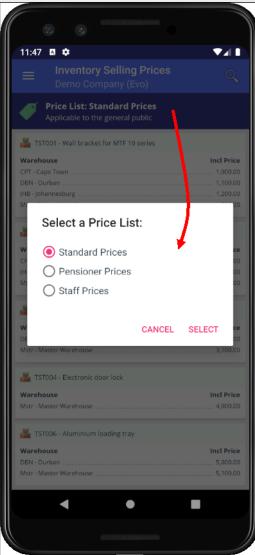
When using an Evolution database set, the 'Selling Prices' option can be accessed under the 'Inventory' menu item.



2 O	▼⊿∎
Inventory Selling Prices Demo Company (Evo)	Q
Price List: Standard Prices Applicable to the general public	
🎎 TST001 - Wall bracket for MTF 10 series	
Warehouse CPT - Cape Town DBN - Durban JHB - Johannesburg Mstr - Master Warehouse	1,100.00
💑 TST002 - Temperature alarm relay connection	
Warehouse CPT - Cape Town JHB - Johannesburg Mstr - Master Warehouse	2,000.00
🏭 TST003 - O2 monitoring system with alarm	
Warehouse DBN - Durban Mstr - Master Warehouse	
🕌 TST004 - Electronic door lock	
Warehouse Mstr - Master Warehouse	Incl Price 4,000.00
🛃 TST006 - Aluminium loading tray	
Warehouse DBN - Durban Mstr - Master Warehouse	
• •	

The selling prices per Inventory Item, and for the currently selected pricelist, are listed in this screen.





Tapping on the blue area, all created pricelist options are displayed, and the applicable option can be selected.

The pricelists are each allocated a unique colour tag, and a different colour will be displayed when selecting another pricelist.

11:47 🖪 🌣	▼⊿∎
Inventory Selling Prices Demo Company (Evo)	Q
Price List: Standard Prices pplicable to the general public	
TST001 - Wall bracket for MTF 10 series	
Warehouse	Incl Price
CPT - Cape Town	
DBN - Durban	1,100.00

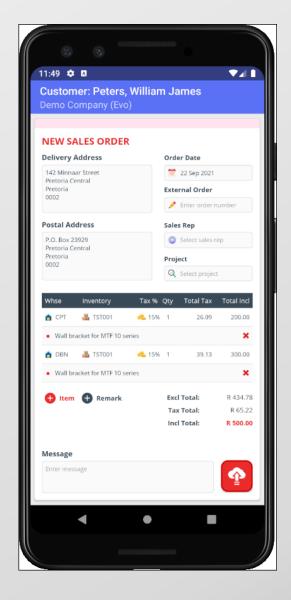
11:47 🗢 🛛	▼ ⊿ I
Inventory Selling Prices Demo Company (Evo)	
Price List: Pensioner Prices Applicable to customers 65 years or olde	r
K TST001 - Wall bracket for MTF 10 series	
Varehouse IPT - Cape Town IBD - Durban - HB - Johannesburg Astr - Master Warehouse	600.00
TST002 - Temperature alarm relay connection	
Narehouse PT - Cape Town HB - Johannesburg .ustr - Master Warehouse	1,500.00
TST003 - O2 monitoring system with alarm	
Warehouse JBN - Durban Jstr - Master Warehouse	
💺 TST004 - Electronic door lock	
Varehouse Astr - Master Warehouse	Incl Price 3,000.00
TST006 - Aluminium loading tray	
Varehouse BBN - Durban Astr - Master Warehouse	
< ●	

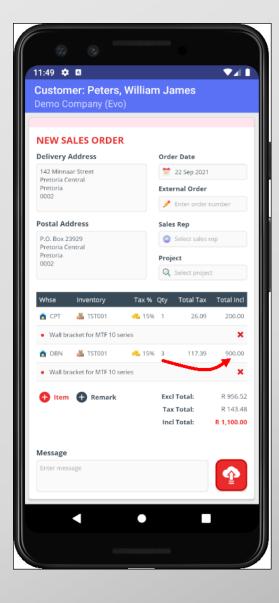
0 0	
11:48 🌣 🖪	▼⊿∎
Inventory Selling Prices Demo Company (Evo)	Q
Price List: Staff Prices Applicable to staff members and sharehold	lers
🕌 TST001 - Wall bracket for MTF 10 series	
Warehouse	Incl Price
CPT - Cape Town	200.00
DBN - Durban	
JHB - Johannesburg	
Mstr - Master Warehouse	500.00
💑 TST002 - Temperature alarm relay connection	
Warehouse	Incl Price
CPT - Cape Town	
JHB - Johannesburg	
Mstr - Master Warehouse	800.00
🕌 TST003 - O2 monitoring system with alarm	
Warehouse	Incl Price
DBN - Durban	
Mstr - Master Warehouse	1,000.00
👗 TST004 - Electronic door lock	
Warehouse	Incl Price
Mstr - Master Warehouse	2,500.00
🐇 TST006 - Aluminium loading tray	
Warehouse	Incl Price
DBN - Durban	2,800.00
Mstr - Master Warehouse	0.00
• •	
)



Customer Selling Prices

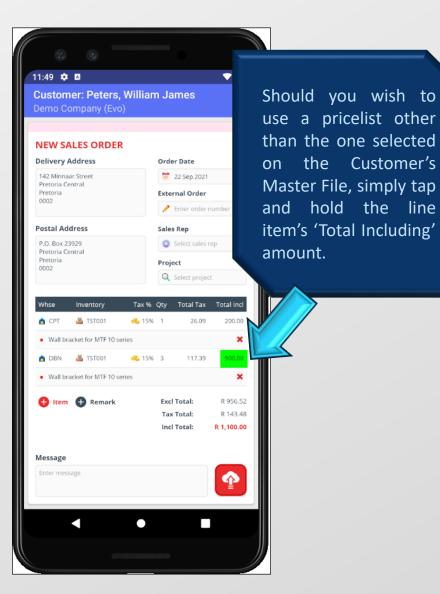
When creating a new Sales Order (Invoice) and selecting the required inventory items from the applicable Warehouses, the default prices – as set on the Customer's Master File - are charged automatically.

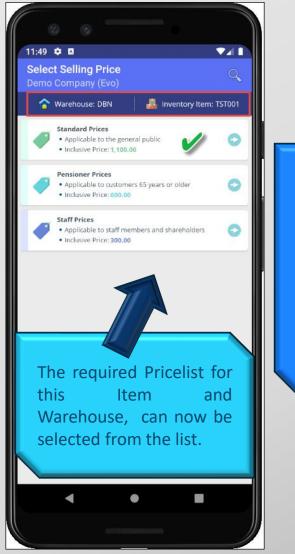




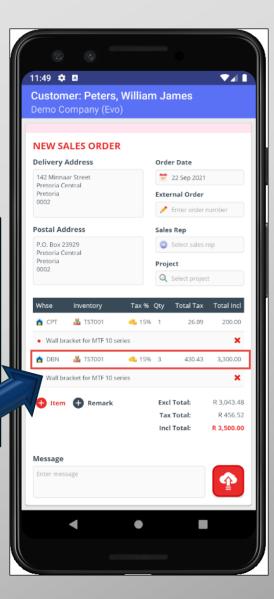
Changing the quantity of an Item, Novtel will multiply the unit price and calculate the total accordingly.







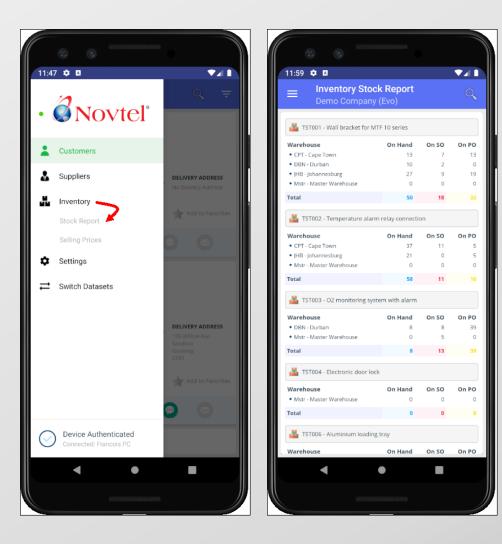
The newly selected pricelist has been applied to this line item, and the quantity previously set, has been taken into consideration.





The Inventory Stock Report

The Inventory -> Stock Report menu item provides a summary of stock quantities across all warehouses.



Qty On Hand

This is the actual stock available per Warehouse.

<u>Qty on Sales Order (SO)</u>

Reserved stock quantity in Evolution. The Sales Orders has been saved only, and not yet processed.

<u>Qty on Purchase Order (PO)</u>

Reserved stock quantity in Evolution. The Purchase Order has been saved only, and not yet processed.

Only once Sales and Purchase Orders have been processed, will the 'On Hand' quantity be influenced.

